

LEDStripe 24V

We Brighten Your Brands

Large-profile LED tubing





For 20 years LEDStripe® 24V has added lighting elegance and distinction to buildings worldwide. This patented LED-based rigid tubing system, with its large profile and long runs, has become the border tube system of choice for many retail, restaurant, and lodging chains.

• Daytime color when non-illuminated

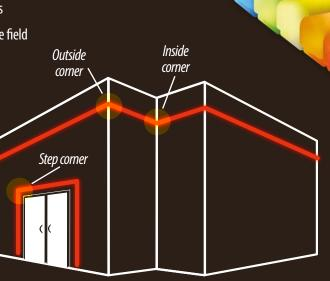
High impact acrylic: UV stable, hydrocarbon insensitive, and non-fading

Can be factory bent to minimum 12" radius

Product can be cut to custom lengths in the field

Conforms to UL 48 requirements





Wide profile for maximum visibility


High impact acrylic is compatible with vinyl adhesive

We know a thing or two about sign lighting.

With over 20 years of experience in designing and manufacturing high performance, reliable, long lasting LED border tube products, it's no wonder successful brands, who mean business, choose SloanLED.

There's no substitute for quality.

Other LED manufacturers use cheaper components and maximize the potential brightness of their products at the expense of longevity; overdriving the LEDs for instant gratification while sacrificing sustainability and endurance. SloanLED uses the highest caliber components in order to offer you a superior product with the longest lifespan.



For more information on our Border Tubing & Accent collection of products, visit SloanLED.com.

Our true colors shine through.

Successful relationships are built and maintained on trust and reliability, which is why SloanLED border tube products and power supplies are backed by our 5 year product and labor warranty. From industry-leading customer care to full layout services and a bill of materials per location, we're your partner every step of the way.



LEDStripe 24V

Specifications

Dimensions	Width	25 mm
	Height	43 mm
	Lengths	0.6-m, 1.2-m, 1.8-m,
		2.4-m, 3.0-m
Factory bends	305 mm radius (rad	ial and flat bend)
In-field bends	Radial bend	4.25 m
	Flat bend	5.8 m
Operating temperature	40° C to +70° C	
Protection class	IP66	
Binning	MacAdam Step 3 [†]	

Power per meter..... 5.0

Power capacity 18.3 m per SloanLED 100 W 24 VDC power supply

Colors Red, Orange, Amber, True Yellow, Green, Blue, White (6500 K), Lemon Yellow

Color	Lumens per m
Red	71.98
Orange	19.52
Amber	32.28
True Yellow	275.59
Green	65.35
Blue	31.50
White (6500 K)	387.40
Lemon Yellow	32.28

Item description	Approx. cut increments	Actual length
0.6-m Tube		63.5 cm
1.2-m Tube		124.5 cm
1.8-m Tube	75 mm	186.7 cm
2.4-m Tube		247.7 cm
3.0-m Tube		308.6 cm

† White (P/N 701189E-W-X), and True Yellow (P/N 701189-YT-X) only.









LEDStripe 24V is covered by US and foreign patents pending and covered by the following US patents issued: 6,776,504, 6,969,179, and 7,192,157

Ordering information[‡]

Color	Part number	Color	Part number
Red	701189- X H	Green	701189D-G- X
Orange	701189-A- X D	Blue	701189A-B- X D
Amber	701189-Y- X D	White	701189E-W- X
True Yellow	701189-YT- X	Lemon Yellow§	701189E-WY- X

- "X" in part number denotes length (0.6-m, 1.2-m, 1.8-m, 2.4-m, or 3.0-m).
- Lemon Yellow illuminates lighter than its daytime color. Lemon Yellow daytime color is Amber.

Unlit product color chart

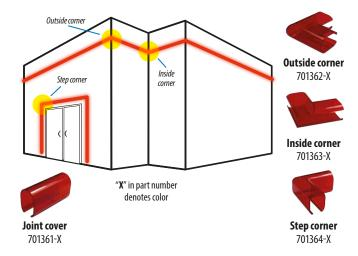
Red	Orange	Amber	True Yellow
PANTONE 1797 C	PANTONE 1665 C	PANTONE 2012 C	PANTONE 7405 C
Green	Blue	Lemon Yellow	
PANTONE 355 C	PANTONE 2935 C	PANTONE 138 C	

Power Supply Capacity

24 VDC power supply	LEDStripe 24V, all colors ¹
30 W Power Supply (EU/ROW ONLY)	5.5 m
60 W power supply	11 m
96 W power supply	Two legs 9.04 meach [∆]
3 x 96 W power supply	3 x two legs 9.04 meach [∆]
100 W power supply	Two legs 9.04 m each∆
150 W Power Supply (EU/ROW ONLY)	Three legs 9.04 m each [∆]
Watts per assembly	5 W per m

NOTE: When mixing different sizes/ colors or various products on the same power supply, simply add all the power requirements for the respective footages of each product. Then choose appropriate power supplies to provide adequate power output. The actual number of power supplies needed may vary based on how the materials are distributed across the project.

- ¶ Footages expressed are total (maximum 9 m per leg). Power Output is based on Power Supply loading of two parallel 9 m legs. Actual power draw may depend on loading configuration.
- Δ If more than two parallel legs are used, check output voltage and current of power supply: Current \leq 4.0 A, Voltage \geq 23.3 VDC.



SloanLED Headquarters

3490 Venture Dr., San Angelo, TX, USA 325 227 4577 • info@SloanLED.com













SloanLED Europe b.v.

Argonstraat 110, 2718 SN Zoetermeer, NL

+31 88 12 44 900 • europe@SloanLED.com

Specifications subject to change without notice.

